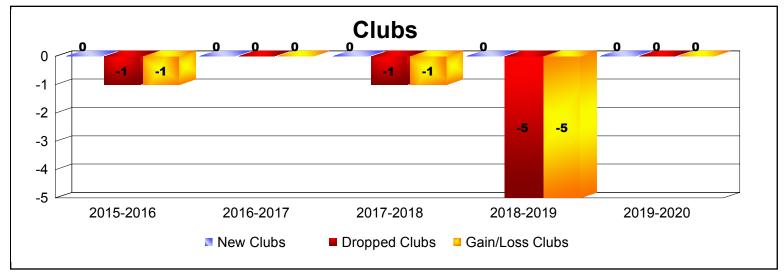
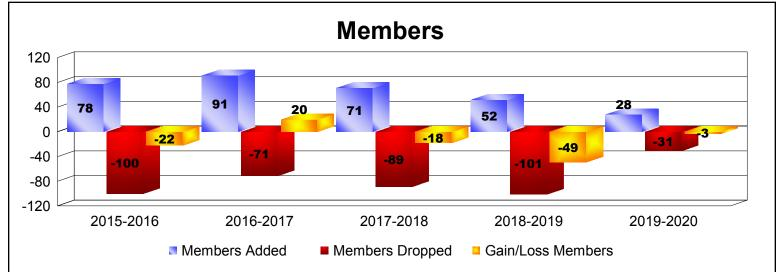
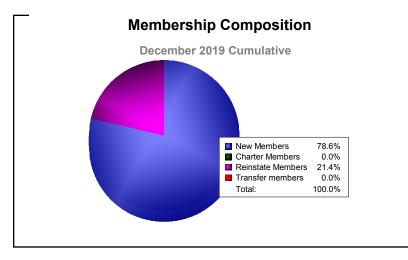
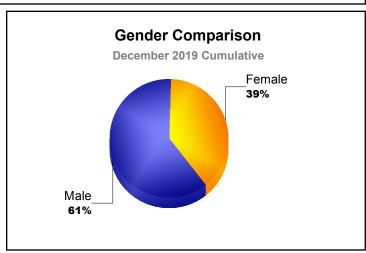
District 6 SE As of December 2019 Cumulative

Year	New Clubs	Dropped Clubs	Gain/ Loss Clubs	New Members	Charter Members	Reinstate Members	Transfer Members	Total Member Added	Total Members Dropped	Gain/ Loss Members
2015-2016	0	-1	-1	67	0	6	5	78	-100	-22
2016-2017	0	0	0	77	1	5	8	91	-71	20
2017-2018	0	-1	-1	67	0	1	3	71	-89	-18
2018-2019	0	-5	-5	44	0	4	4	52	-101	-49
2019-2020	0	0	0	22	0	6	0	28	-31	-3
Average	0	-1	-1	55	0	4	4	64	-78	-14









MBR0065 Page 1 of 1 1/6/2020 4:35:20AM